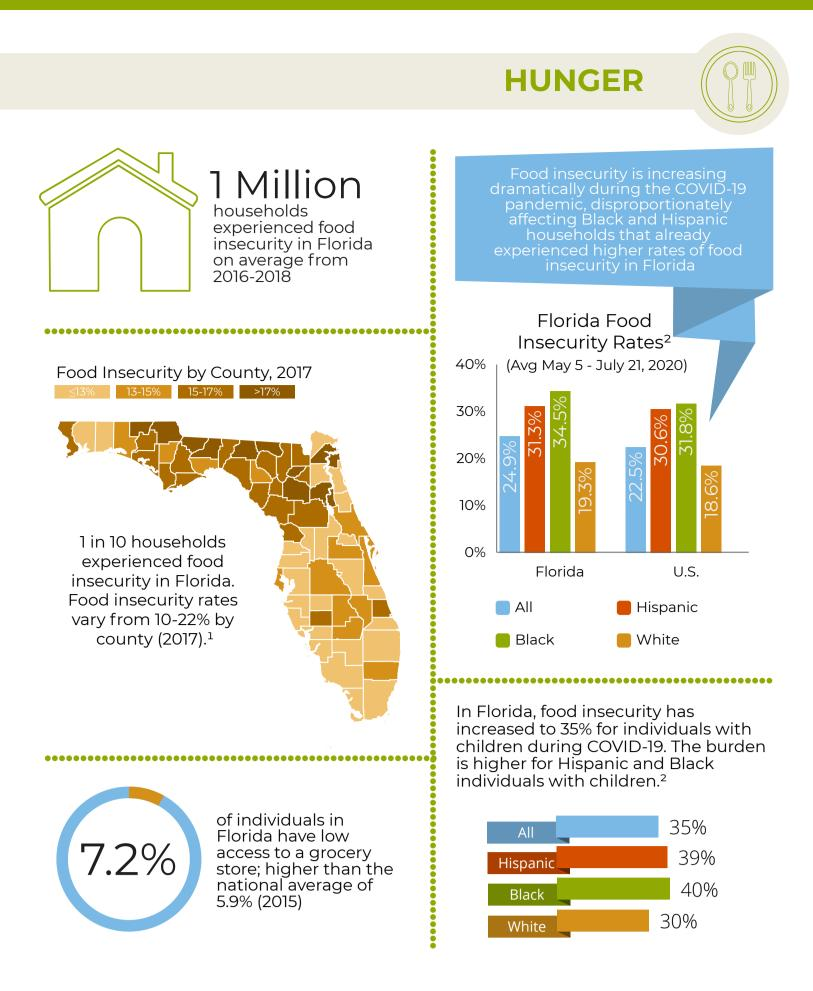
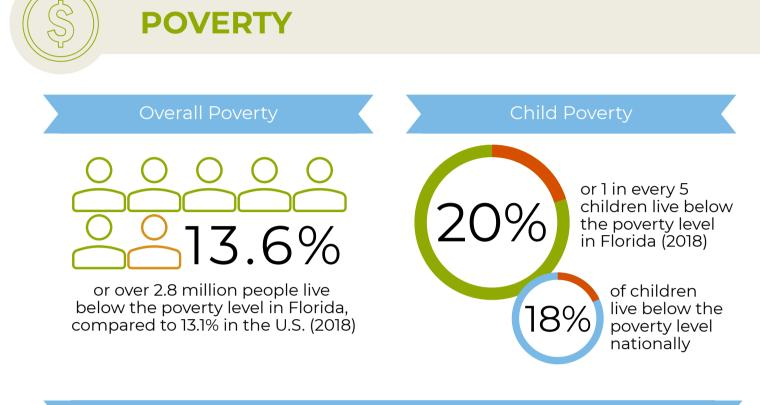
Poverty, Hunger, Health, and the Federal Nutrition Programs:

A Profile of Florida





Low wages and significant inequities in White-Minority wage and unemployment contribute to high poverty in Florida



In 2018, median household income was 10% lower in Florida (\$55,462) than in the U.S. (\$61,937)



HEALTH

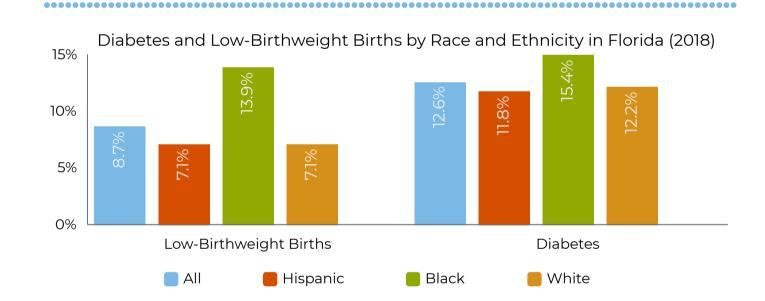


Hunger and poverty contribute to poor health and disparities in Florida



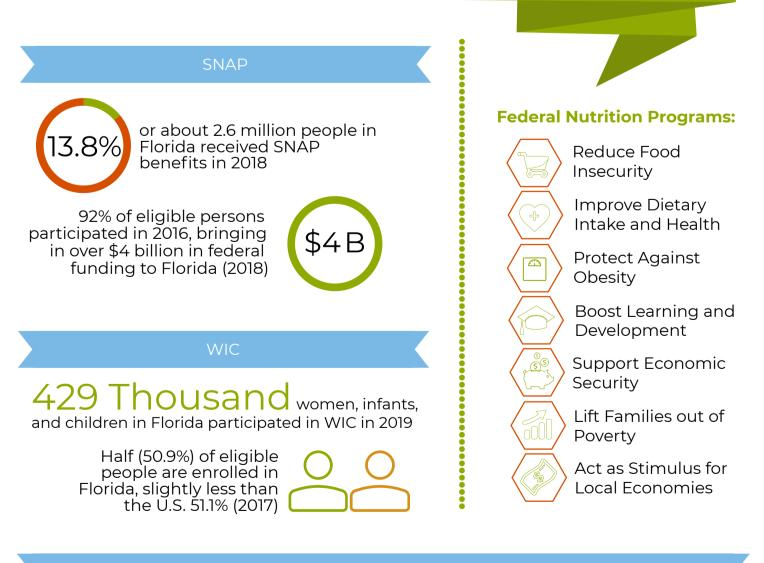


The disparity in health status based on high school education in Florida (2018)



FEDERAL NUTRITION PROGRAMS

The federal nutrition programs benefit millions of people and are a vital source of support in Florida. However, too few eligible people are reached.



Child Nutrition Programs

Although participation was increasing in Florida before the COVID-19 pandemic, participation in 2018



1.7 Million National School Lunch Program (School Year 2018-2019)

866 Thousand

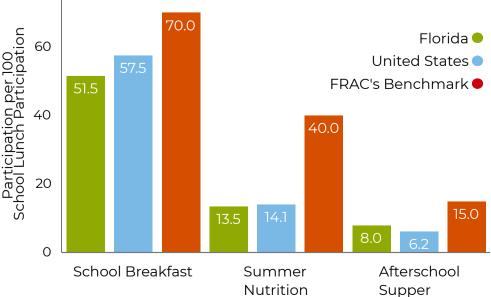
School Breakfast Program (School Year 2018-2019)

311 Thousand

Child Care Homes and Centers (Fiscal Year 2019)

194 Thousand

Summer Meals (July 2018)



1. Gundersen, C., A. Dewey, M. Kato, A. Crumbaugh & M. Strayer. (2019). Map the Meal Gap 2019: A Report on County and Congressional District Food Insecurity and County Food Cost in the United States in 2017.

2. Schanzenbach, D., Tomeh, N. (2020). Northwestern Institute for Policy Research Visualizing Food Insecurity: Census Pulse Data.



View the full report for sources and more Information <u>Poverty, Hunger, Health, and the Federal Nutrition Programs: A Profile of the Southern Region</u>

October 2020

is low compared to FRAC's benchmarks